ASTHOConnects

A virtual learning series for public health leaders.

Expanded PFAS Exposure Assessments in Pennsylvania Communities

6/4/2020



Today's Speaker



Sharon Watkins, Ph. D.

Director, Bureau of **Epidemiology**

State Epidemiologist

Pennsylvania Department of Health



Per and polyfluoroalkyl substances (PFAS) Exposure Assessment Technical Tools (PEATT) Environmental Assessment Results

Sharon Watkins, Ph.D.
Director, Bureau of
Epidemiology
State Epidemiologist

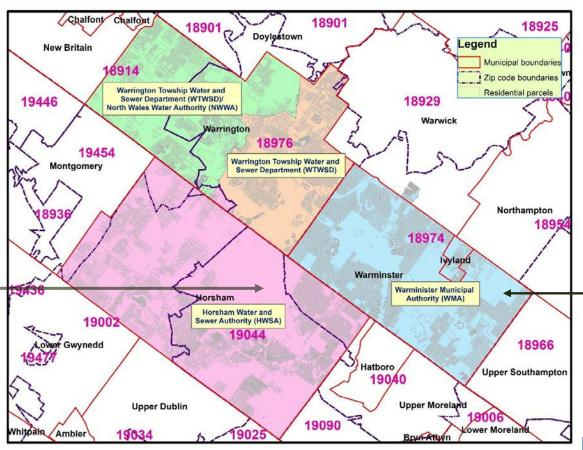
Date: June 4, 2020



PFAS Exposure in Southeastern PA

- Affected area = population of 84,184 (2010 census)
- 32,595 households in water service area

Horsham Air Guard Station & Naval Air Station Joint Reserve Base



Naval Air Warfare Center



PEATT Pilot Project

- Pennsylvania Department of Health (DOH) received federal funding through the Association of State and Territorial Health Officials (ASTHO) to perform a pilot study to check PFAS levels in blood samples of community residents
- Weekly clinics in Bucks and Montgomery counties from May –
 September 2018 to draw blood samples from randomly selected community members
- Testing on 235 participants from 119 households
- July-November 2019 DOH tested PFAS levels in urine samples from participants and in dust and tap water within those same households

PFAS in Blood Samples

Tested for 11 PFAS compounds

- 4 compounds were commonly detected
 - Perfluorooctane sulfonic acid (PFOS) (100%)
 - Perfluorohexane sulfonic acid (PFHxS) (99.0%)
 - Perfluorooctanoic acid (PFOA) (98.7%)
 - Perfluorononoic acid (PFNA) (78.1%)
 - All four detected in 79% of participants



Blood Results Overall

Four most commonly found PFAS

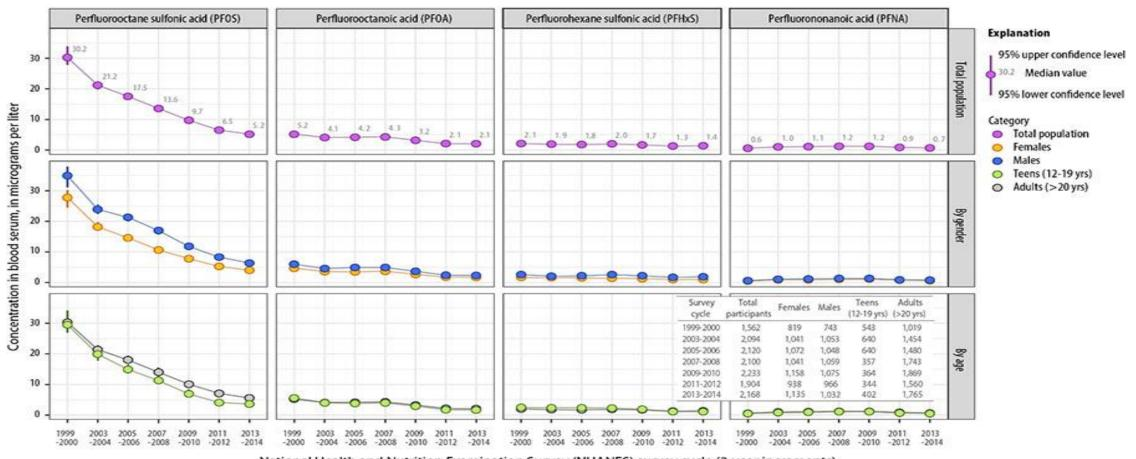
		Community Results		NHANES Results (2013- 2014)		
PFAS Compound	Average	95% Confidence Interval	Median	Range	Average	95% Confidence Interval
PFOA	3.13	2.81-3.50	3.06	0.55-24.8	1.94	1.76-2.14
PFOS	10.24	8.86-11.83	9.86	1.02-105.00	4.99	4.50-5.52
PFHxS	6.64	5.51-7.99	6.61	0.54-116.00	1.35	1.20-1.52
PFNA	0.74	0.67-0.80	0.76	0.50-2.56	0.68	0.61-0.74

Results shown in ug/L. Range excludes <LOD NHANES- National Health and Nutrition Examination Survey



Serum PFAS Levels in U.S. Population Over Time

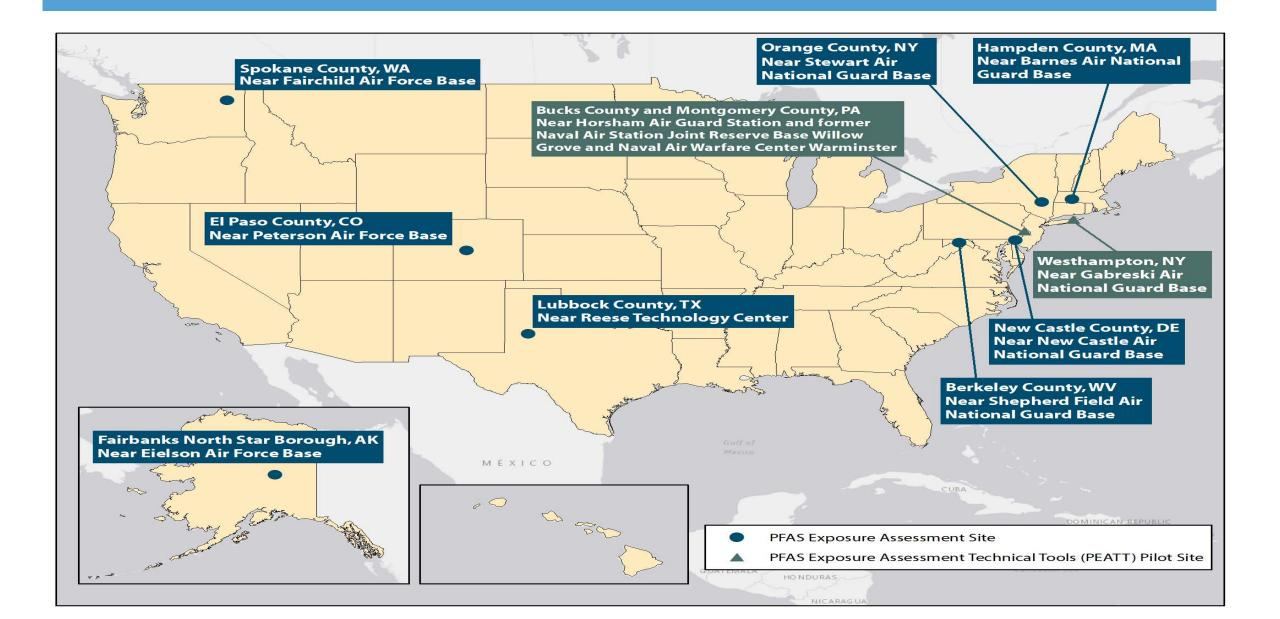
Median concentration of selected per- and polyfluoroalkyl substances (PFAS) in blood serum (1999-2014) in the United States



National Health and Nutrition Examination Survey (NHANES) survey cycle (2-year increments)



Environmental Assessment - National Work



Urine Results Overall

- Testing on 186 of the 235 participants
- Participants collected first morning samples
 - Stored in frozen condition
- Tested for 16 PFAS compounds
- Centers for Disease Control and Prevention (CDC) tested 10% of samples
 - 24 participants
 - ALL results below the level of detection (<0.1ng/mL)</p>



Urine Results Overall

- Similar to other studies
 - Calafat et al. found less than 0.1% of the U.S. general population has detectable levels of PFAS compounds in urine (2019)
- North Carolina study- (Pritchett et al. 2019)
 - GenX (precursor to PFOA) detected in Cape Fear River basin at 680 ppt
 - GenX NOT detected in residents' urine samples



Tap Water Results Overall

- 14 households had dust and tap water samples analyzed
- Tap water tested for 14 PFAS compounds
 - post filter results

Compound	Percent Detected	Concentration range (ng/L)	EPA HAL (ppt)
PFOA	71% (10/14)	0.46 -7.48	70
PFOS	86% (12/14)	0.484 -7.67	70
PFHxS	43% (6/14)	0.45 - 4.20	70
PFNA	57% (8/14)	0.49 -1.01	70



Tap Water Results by PFAS Compound

PFAS Compound	Households with measurable levels	Percent Detected	GM and Concentration Range (ng/L)
PFOS	12	85.71%	1.13 (0.46-7.67)
PFOA	10	71.42%	1.55 (0.65-7.48)
PFNA	8	57.14%	0.62 (0.50-1.01)
PFHxS	6	42.85%	0.57 (0.46-4.20)
PFHxA	11	78.57%	0.99 (0.34-3.50)
PFHpA	11	78.57%	0.62 (0.33-2.14)
PFBS	9	64.28%	0.65 (0.32-6.19)

PFHxA - Perfluorohexanoic acid PFHpA - Perfluoroheptanoic acid PFBS - Perfluorobutanesulfonic acid



Tap Water Results by Water Source

Source of Water	Number of Households	Percentage of Total Households
Warminster Municipal Authority (WMA)	6	42.86%
Horsham Water and Sewer Authority (HWSA)	4	28.57%
Warrington Township Water and Sewer Department (WTWSD)	2	14.29%
Warrington Township Water and Sewer District/North Wale Water Authority (WTWSD/NWWA)	1	7.14%
Private Well	1	7.14%

pennsylvania

DEPARTMENT OF HEALTH

Dust Results Overall

- Household dust analyzed for 33 PFAS compounds
- Wide range of detections
- Composite sample of 1 gram
 - Master bedroom
 - Living room
 - Kitchen
 - Other locations as needed to yield 1 gram



Dust Results Overall

- PFOA, PFOS, PFHxS and PFNA detected in all samples (ng/g)
- Wide range

PFAS compound	GM and range	Wisconsin* GM	Indiana** GM
PFOA	66.44 (3.94-522.00)	44	9.29
PFOS	35.97 (3.20-1,110.00)	47	14.12
PFHxS	21.08 (1.44-862.00)	16	8.74
PFNA	24.32 (1.24-276.00)	12	3.88

^{*}Knobeloch et al. 2012 **Karaskova et al. 2016 GM - Geometric mean



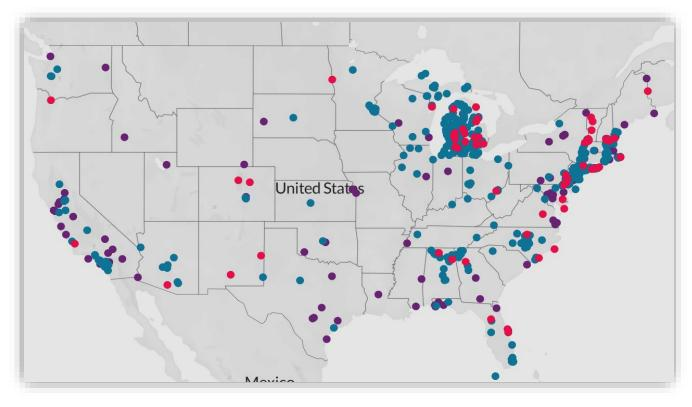
PFAS Multi-Site National Study

- CDC conducting a large national health study
- Hoping to obtain better information about health effects of PFAS exposure through drinking water
- Measuring PFAS levels in residents at 7 sites across the nation
- Want minimum of 6,000 adults and 2,000 children



PFAS Multi-Site National Study

- Pennsylvania
- New York
- New Jersey
- Michigan
- Massachusetts
- Colorado
- California



Environmental Working Group

https://www.ewg.org/interactive-maps/2019_pfas_contamination/

PFAS Drinking water contamination

Other known PFAS contamination site

Military PFAS site



PFAS Multi-Site National Study

Health outcomes of interest

ADULTS
Lipids- high cholesterol, obesity
Coronary Artery Diseases
Renal Function
Glycemic- insulin, diabetes
Thyroid Function
Liver Function
Osteoarthritis, Osteoporosis
Immune Response/Inflammation
Autoimmune - Ulcerative colitis

CHILDREN Lipids- high cholesterol, obesity Renal Function Liver Function Glycemic- insulin, diabetes Thyroid Function Sex Hormones Immune Response Neurodevelopment



DOH's Partners in Multi-site National Study

RTI International

Temple University

Brown University

Buxmont Coalition for Safe Water



DOH PFAS Team

Dr. Sharon Watkins

Dr. Anil Nair

Dr. Marshal Ma

Dr. Michael McCaskill

Susan Schrack Wood

Email address for questions (Env.health.concern@pa.gov)

